

BUMPER "BETWEEN PAPERS" PRACTICE PAPER

SET 1 (OF 3)

HIGHER TIER (SUMMER 2017)

QUESTIONS

NOT A "BEST" GUESS PAPER.

NEITHER IS IT A "PREDICTION" ... ONLY THE EXAMINERS KNOW WHAT IS GOING TO COME UP! FACT!

YOU ALSO NEED TO REMEMBER THAT JUST BECAUSE A TOPIC CAME UP ON PAPER 1 IT MAY STILL COME UP ON PAPERS 2 OR 3 ...

WE KNOW HOW IMPORTANT IT IS TO PRACTISE, PRACTISE, PRACTISE SO WE'VE COLLATED A LOAD OF QUESTIONS THAT WEREN'T EXAMINED IN THE PEARSON/EDEXCEL NEW 9-1 GCSE MATHS PAPER 1 BUT WE CANNOT GUARANTEE HOW A TOPIC WILL BE EXAMINED IN THE NEXT PAPERS ...

ENJOY!

MEL & SEAGER

	0)		
Just	łΜ	Q 1	tY	S

	Marks	Actual	
Q1. Fractions	2		
Q2. Circle theorems	3		
Q3. Recurring decimals	3		
Q4. Linear simultaneous equations	4		
Q5. Algebraic fractions	7		
Q6. Frequency polygons	3		
Q7. Capture-recapture	4		
Q8. Pie Charts	3		
Q9. Speed, distance and time	3		
Q10. Cumulative frequency	2		
Q11. Rotations	3		
Q12. Distance time graphs	4		
Q13. Trig graphs	5		
Q14. Histograms	4		
Q15. Box Plots	5		
Q16. Matching graphs to equations	4		
Q17. Surds	4		
Q18. Depreciation	2		
Q19. Sequences	2		
Q20. Area in context	5		
Q21. Surds	2		
Q22. Recipes	5		
Q23. Surface area	3		
Q24. Area in context	6		
Q25. Proportional reasoning	4		
Q26. Multiples in context	3		
Q27. Arcs and sectors	5		
Q28. Proportional reasoning	3		

103



Q1. Work out $\frac{1}{3} + \frac{5}{9}$

(Total for question = 2 marks)

Q2.

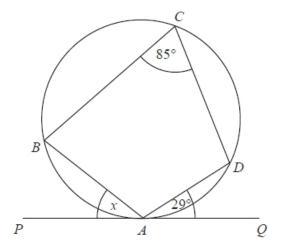


Diagram NOT accurately drawn

In the diagram,

the points A, B, C and D are on the circumference of a circle the line PAQ is a tangent to the circle angle $DAQ = 29^{\circ}$ angle $BCD = 85^{\circ}$

Work out the size of the angle marked x. Give a reason for each stage of your working.

(Total for question = 3 marks)

Q3. x = 0.045

Prove algebraically that x can be written as $\frac{1}{22}$

(Total for question = 3 marks)



Q4. A cinema sells adult tickets and child tickets.

The total cost of 3 adult tickets and 1 child ticket is £30 The total cost of 1 adult ticket and 3 child tickets is £22

Work out the cost of an adult ticket and the cost of a child ticket.

	adult ticket £
	child ticket £
Q5. (a) Solve $x^2 + 2x - 35 = 0$	(Total for question = 4 marks)
	(3)
2 x	
(b) Solve $\frac{2}{x+1} + \frac{x}{2x+3} = 1$	
Give your solutions as surds.	

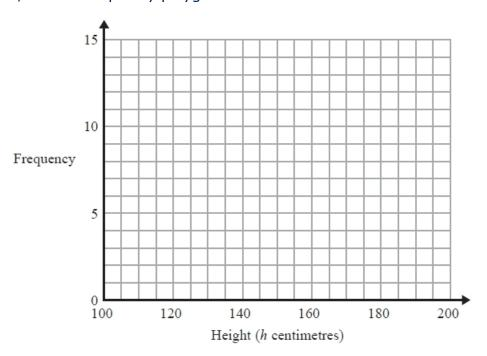
(Total for question = 7 marks)



Q6. The table shows information about the heights, in centimetres, of 30 sunflower plants.

Height (h centimetres)	Frequency
100 ≤ h ≤ 120	2
120 < h ≤ 140	6
140 < h ≤ 160	7
160 < h ≤ 180	12
180 < h ≤ 200	3

(a) On the grid, draw a frequency polygon for this information.



(2)

(b) Write down the modal class interval.

.....(1)

(Total for question = 3 marks)

Q7. Toga wants to estimate the number of termites in a nest.

On Monday Toga catches 80 termites.

He puts a mark on each termite.

He then puts all 80 termites back in the nest.

On Tuesday Toga catches 60 termites.

12 of these termites have a mark on them.

Work out an estimate for the total number of termites in the nest. You must write down any assumptions you have made.



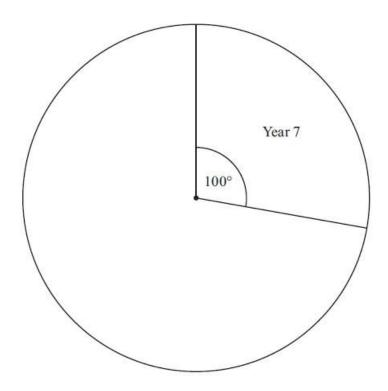
.....

(Total for question = 4 marks)

Q8. Each year group in a school raised money for charity. The incomplete table and pie chart show some information about this.

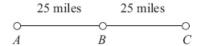
Complete the table.

Year Group	Amount raised
7	
8	£225
9	
10	£125
11	£162.50
	£900



(Total for Question is 3 marks)





A, B and C are 3 service stations on a motorway.

AB = 25 miles

BC = 25 miles

Aysha drives along the motorway from A to C.

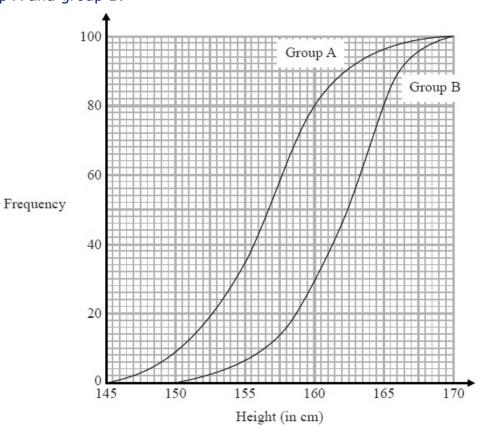
Aysha drives at an average speed of 50 mph from A to B. She drives at an average speed of 60 mph from B to C.

Work out the difference in the time Aysha takes to drive from A to B and the time Aysha takes to drive from B to C.

Give your answer in minutes.

(Total for Question is 3 marks)

Q10. The cumulative frequency graphs give information about the heights of two groups of children, group A and group B.

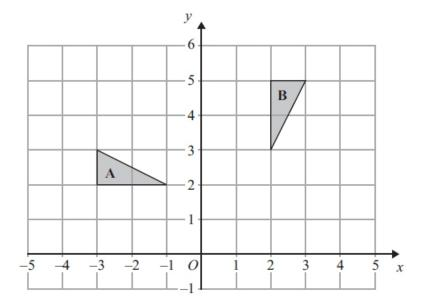




Compare the heights of the children in group A and the heights of the children in group B.

(Total for Question is 2 marks)

Q11.

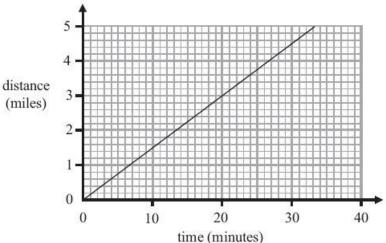


Describe fully the single transformation which maps triangle A onto triangle B.

(Total for Question is 3 marks)



Q12. Lisa cycles to work. The travel graph shows information about her journey to work on Tuesday.



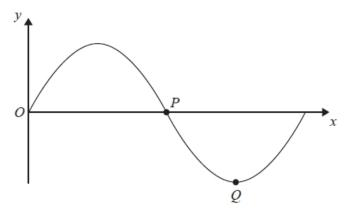
Martin also cycles to work.

On Tuesday his average speed was 16 km per hour.

Who has the greater average speed, Lisa or Martin? You must show all your working.

(Total for Question is 4 marks)

Q13. The diagram shows part of a sketch of the curve $y = \sin x^{\circ}$.



(a) Write down the coordinates of the point *P*.

((.							 					,						 						•]	١
																							(1)

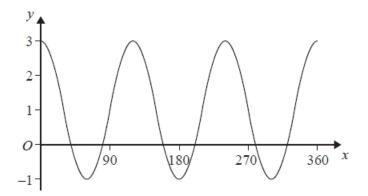
(b) Write down the coordinates of the point Q.



THE BELOW TRANFORMATION OF FUNCTIONS IS NOT ON THE NEW GCSE BUT IS GOOD TO KNOW!

Here is a sketch of the curve $y = a \cos bx^{\circ} + c$, $0 \le x \le 360$





(c) Find the values of a, b and c.

																																	(3	3	١
С	_	٠.																										 								
Ь	=	٠.																										 								
a	=	٠.		•			•	•	•			•	•	•					•	•	•				•		•	 		•	•	•				

(Total for Question is 5 marks)

Q14. The table shows some information about the weights of oranges.

Weight (w grams)	Frequency
0 < w ≤ 20	
20 < w ≤ 30	15
30 < w ≤ 50	
50 < <i>w</i> ≤ 60	13
60 < <i>w</i> ≤ 75	15
$75 < w \le 100$	10

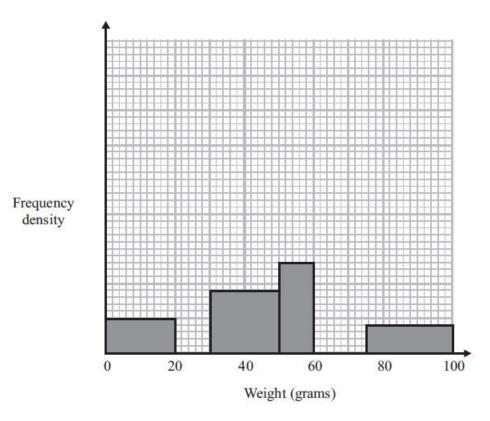
(a) Use the histogram to complete the table.

(2)

(b) Use the table to complete the histogram.

(2)



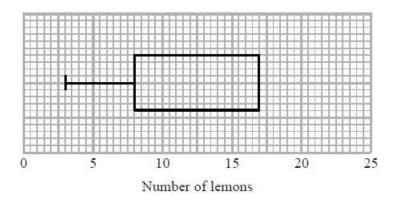


(Total for Question is 4 marks)

Q15. Presta recorded the number of lemons on each of 60 lemon trees.

The incomplete table and box plot give information about her results.

	Number of lemons
Smallest number	
Lower quartile	8
Median	11
Upper quartile	
Greatest number	22



(a) (i) Use the information in the table to complete the box plot.



(ii) Use the information in the box plot to complete the table.

(3)

Some of these 60 lemon trees have 8 or more lemons on them.

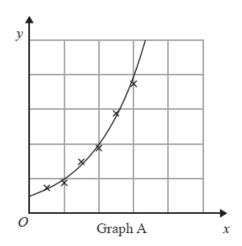
(b) Find an estimate for the number of lemon trees with 8 or more lemons on them.

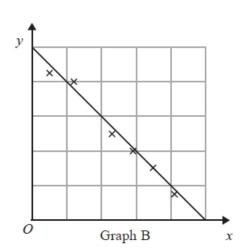
(2)

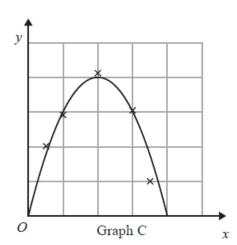
(Total for Question is 5 marks)

Q16 Here are some graphs that show relationships.

A curve or line of best fit has been drawn on each graph.







The equation of each graph is one of the equations in the following list.

$$y = 10 - 2x$$

$$y = 2^{x}$$

$$y=10-2x$$
 $y=2^{x}$ $y=2x-10$ $y=8x-2x^{2}$ $y=3x^{2}$

$$y = 8x - 2x$$

$$y = 3x^2$$

Give the equation of each graph.



Graph A	
Graph B	
Graph C	
(Total for question = 3 ma	rks)
Q17. (a) Rationalise the denominator of $\frac{15}{\sqrt{5}}$	
	(2)
$(1 + \sqrt{3})^2$ can be written in the form $a + b\sqrt{3}$, where a and b are integers.	
(b) Work out the value of a and the value of b.	
a =	. (2)
Q18. The value of a van depreciates at the rate of 20% per year. Gary buys a new van for £27 500 After <i>n</i> years the value of the van is £11 264	
Find the value of <i>n</i> .	



Q19. Here are the first five terms of an arithmetic sequence.

1 5 9 13 17

(a) Write down an expression, in terms of n, for the nth term of this sequence.

(2)

The *n*th term of a different number sequence is $3n^2 + 7$

(b) Find the 10th term of this sequence.

(2)

(Total for Question is 4 marks)

Q20 The diagram shows the floor plan of Mary's conservatory.

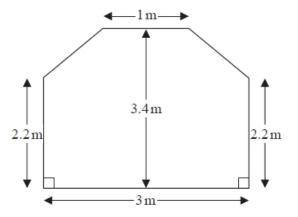


Diagram NOT accurately drawn

Mary is going to cover the floor with tiles.

The tiles are sold in packs.

One pack of tiles will cover 2m²

A pack of tiles normally costs £24.80

Mary gets a discount of 25% off the cost of the tiles.

Mary has £100

Does Mary have enough money to buy all the tiles she needs? You must show all your working.

(Total for question = 5 marks)

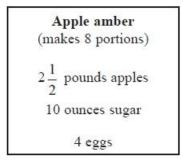


Q21. Expand $(1 + \sqrt{2})(3 - \sqrt{2})$

Give your answer in the form $a + b \sqrt{2}$ where a and b are integers.

(Total for Question is 2 marks)

Q22. Stephanie uses her grandmother's recipe to make apple amber. Here is the list of ingredients to make 8 portions.



Stephanie wants to make 12 portions of apple amber.

- (a) Work out how much sugar she needs.
 - ounces (2)

Stephanie has 2kg of apples.

(b) Show that she has enough apples to make 12 portions of apple amber. You must show your working.

(3) (Total for question = 5 marks)

Q23. Here is a cuboid.

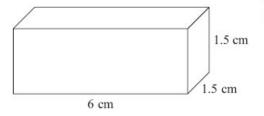


Diagram NOT accurately drawn

The cuboid is 6 cm by 1.5 cm by 1.5 cm.

Work out the total surface area of the cuboid.

(Total for Question is 3 marks)



Q24. The diagram	n shows a patio in th	ne shape of a rectangle.	MIDPINIONC
		3 m	
	3.6 m	Diagram NOT accurately	drawn
The patio is 3.6 m	ı long and 3 m wide.		
	to cover the patio w is a square of side 6	-	
Matthew buys 32	of the paving slabs.		
	ew buy enough pavir all your working.	ng slabs to cover the patio?	
			(3)
The paving slabs of	cost £8.63 each.		
(b) Work out th	e total cost of the 32	2 paving slabs.	
		£	(3)
		(Total for	Question is 6 marks)
The total nu	•	ages and some parcels. is 4 times the number of parcels and parcels is 40	5.
	l has a weight of 1.5 eight of the package	5 kg. es and parcels is 37.6 kg.	
Each of the	packages has the s	ame weight.	
Work out the weig	ght of each package.		
			kg



Q26. Tom and Amy set the alarms on their phones to sound at 6.45 am.

Both alarms sound together at 6.45 am. Tom's alarm then sounds every 9 minutes. Amy's alarm then sounds every 12 minutes.

At what time will both alarms next sound together?

.....

(Total for question = 3 marks)

Q27. The diagram shows a pond.

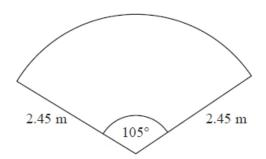


Diagram NOT accurately drawn

The pond is in the shape of a sector of a circle.

Toby is going to put edging on the perimeter of the pond.

Edging is sold in lengths of 1.75 metres. Each length of edging costs £3.49

Work out the total cost of edging Toby needs to buy.

£

(Total for question = 5 marks)



Q28. Jack is building a wall.

He uses 300 bricks to build part of the wall. This part of the wall is 5 metres long and 1.5 metres high.

The complete wall will be 8 metres long and 1.5 metres high.

How many more bricks does Jack need to complete the wall?